

Thwaite House, & Guardswood Cottage, Coniston £2,300,000





Thwaite House, & Guardswood Cottage

Coniston

Constructed in the early 1820's for William Ariel of Bristol Thwaite House and Guardswood Cottage are situated 1/2 a mile from the picturesque Coniston village where there is a thriving community having schools, a church, shops, a bank, cafes and restaurants amongst the many amenities available. The two properties and land have remained in the family since 1935 and boasts fine views over Coniston water and towards Coniston. The grounds are located just four miles from Hawkshead and eight miles from Ambleside. The current owners have fully transformed both properties and have put a lot of time and effort into brining it the properties to life. New kitchens have been installed as well as four beautiful bathrooms that add a real sense of class to the property. The Guardswood Cottage which used to be a flat with workshops on the ground floor has been fully reconfigured and renovated to a beautifully high standard. THWAITE HOUSE is a magnificent, versatile detached residence which has many beautiful features to it. Upon entering you will find an impressive entrance hall with a stunning winding stair case to the first floor. The ground floor offers three reception rooms which are all perfect for relaxing in and entertaining guests, a kitchen diner with original stone flagged flooring which leads to the utility area and downstairs toilet. The property has ample storage with a well proportioned cellar with lighting and original flagged stone flooring.

The first floor others Four charming double bedrooms with views out to the lake and two beautiful four piece bathrooms, heading upstairs to the second floor which has an additional Four double bedrooms which again have even more impressive views out around the local area. The second floor is complimented by a further two bathrooms as well. GUARDSWOOD COTTAGE is a delightful detached cottage which offers three beautiful double bedrooms with two being on the ground floor and an open plan living area on the first floor which is the perfect place for entertaining and relaxing in. The cottage has a further two bathrooms adding to the property's versatility.

- Charming detached homes
- Cellar rooms and outbuildings
- Four light and airy reception rooms
- Utility room and stores
- Dining kitchen and open plan kitchen
- Stunning grounds surrounding the propertys
- Eight double bedrooms across both homes
- Far reaching views
- Three bathrooms in both propertys
- Ample driveway parking

EPC RATING F

SERVICES

Mains electric, oil heating, mains water, non mains drainage


COUNCIL TAX:BAND

TENURE:FREEHOLD

DIRECTIONS

From Ambleside follow the A593 via Skelwith Bridge to the outskirts of Coniston. Turn left on to Shepherds Bridge Lane. Turn left on to the B5285. Turn left opposite the Waterhead Hotel signposted Bluebird Lodge, continue up the lane to find Thwaite House on the left and Guardswood Cottage on the right.

WHAT3WORDS:songbirds.drain.absent









GROUND FLOOR LOWER GROUND FLOOR CELLAR

The cellar rooms have original flagged floors and lighting throughout and include a hallway and five individual rooms measuring between 6' 11" x 6' 11" (2.13m x 2.12m) and 18' 0 max" x 15' 1 max" (5.49m x 4.6m)

ENTRANCE HALL

30' 6" x 22' 4" (9.30m x 6.81m)

SITTING ROOM

17' 10" x 15' 1" (5.44m x 4.61m)

DINING ROOM

13' 9" x 12' 8" (4.18m x 3.85m)

LOUNGE

18' 2" x 15' 2" (5.54m x 4.63m)

KITCHEN DINER

35' 0" x 17' 7" (10.67m x 5.36m)

UTILITY ROOM

15' 8" x 15' 2" (4.77m x 4.63m)

DOWNSTAIRS TOILET

4' 10" x 4' 0" (1.47m x 1.21m)

FIRST FLOOR

FIRST LANDING

3' 2" x 2' 7" (0.97m x 0.80m)

TOILET

6' 0" x 4' 6" (1.82m x 1.38m)

MAIN LANDING

14' 8" x 14' 7" (4.47m x 4.45m)

BEDROOM

18' 3" x 15' 3" (5.56m x 4.66m)

BEDROOM

18' 3" x 16' 4" (5.55m x 4.98m)

BEDROOM

13' 7" x 12' 10" (4.14m x 3.91m)

BATHROOM

13' 10" x 9' 10" (4.22m x 3.00m)

HALLWAY

6' 7" x 6' 6" (2.00m x 1.98m)

SECOND FLOOR

LANDING

20' 6" x 17' 8" (6.25m x 5.38m)

BEDROOM

19' 5" x 15' 4" (5.92m x 4.68m)

BEDROOM

19' 3" x 15' 5" (5.86m x 4.70m)

BEDROOM

19' 1" x 15' 3" (5.81m x 4.66m)

BEDROOM

12' 10" x 7' 9" (3.90m x 2.36m)

BATHROOM

13' 2" x 9' 2" (4.01m x 2.79m)

BATHROOM

14' 1" x 12' 8" (4.30m x 3.86m)

GUARDSWOOD COTTAGE

GROUND FLOOR

ENTRANCE HALL

14' 2" x 7' 5" (4.32m x 2.26m)

BEDROOM

12' 1" x 11' 3" (3.68m x 3.42m)

EN-SUITE

8' 7" x 5' 7" (2.61m x 1.69m)

BEDROOM

11' 8" x 8' 10" (3.55m x 2.70m)

BATHROOM

8' 2" x 8' 1" (2.50m x 2.47m)

FIRST FLOOR


OPEN PLAN LIVING AREA

25' 5" x 19' 11" (7.74m x 6.07m)

SECOND FLOOR

BEDROOM

14' 11" x 8' 11" (4.55m x 2.71m)
















THW Estate Agents

25b Crescent Road, Windermere - LA23 1BJ

 $015394\,47825 ~ \bullet ~ windermere @thwe state agents. co. uk ~ \bullet ~ www. thwe state agents. co. uk$

Please note that descriptions, photographs and plans are for guidance only. Services and appliances have not been tested, measurements are approximate and alterations may not have necessary consents. Contact us for property availability and important details before travelling or viewing properties. THW Estate Agents Ltd is a separate legal entity to the solicitor firm of THW Legal Ltd which has different ownership and clients of THW Estate Agents Ltd do not have the same protection as those of THW Legal Ltd.